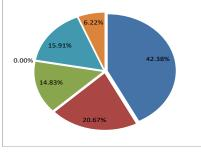
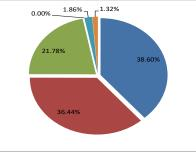


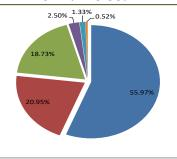
Link Benchmarking Analysis of Investments on 31st December 2021

	LCC	Benchmark Group (12)	English Counties(12)
Return at 31.12.21	0.28%	0.17%	0.26%
WAM	116	74	138
Risk Weighted Score (Duration & Credit Quality)	3.48	3.39	3.04
Model Banding- Expected Return for Risk Taken	0.21% - 0.30%	0.11% - 0.19%	0.22% - 0.30%
		4 220/	1 33%

0.291%	Fixed Deposits
0.414%	Call & O/N
0.486%	CDs
0.166%	Bonds
0.074%	MMFs
0.000%	Enhanced MMFs







This page is intentionally left blank